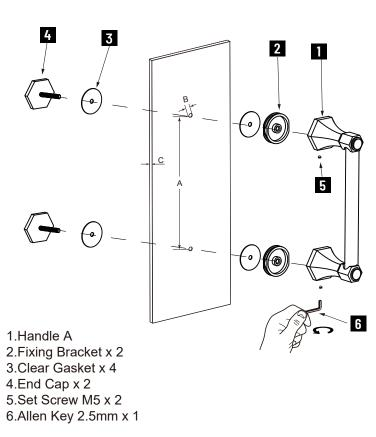
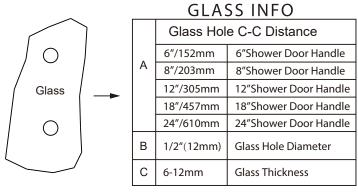
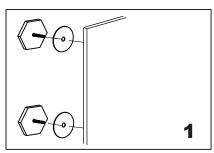
KARTNERS

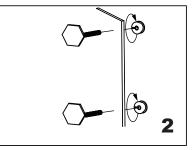
PISA COLLECTION SINGLE SHOWER DOOR HANDLE 3427506/7508/7512/7518/7524



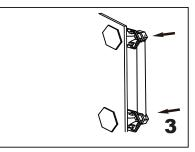




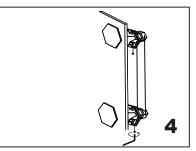
Install the end caps "4" (bolt) through the glass holes,make sure the rubber gaskets are between handle&glass.



Screw in the fixing brackets into the bolts.



Add the handle A onto the fixing brackets, make sure the set screws holes in the bottom.



Fix the set screws on the handle,tighten it to avoid loose from fixing brackets.