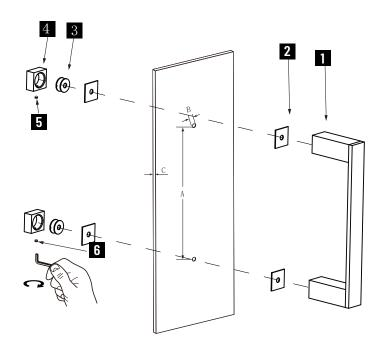
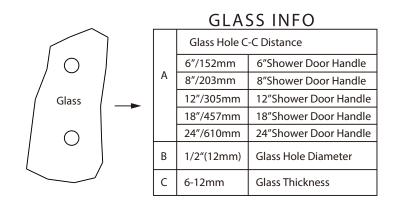
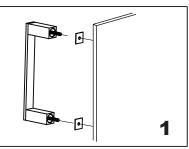
KARTNERS

MUNICH COLLECTION SINGLE SHOWER DOOR HANDLE

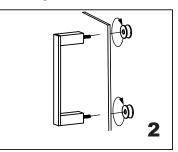
2887508/7512/7518/7524



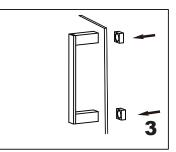




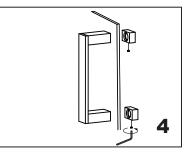
Install the handle A (bolt) through the glass holes, make sure the rubber gaskets are between handle&glass.



Screw in the fixing brackets into the handle bolts.



Add the end caps on the fixing brackets, make sure the set screws holes in the bottom.



Fix the set screws on the end caps,tighten it to avoid loose from fixing brackets.