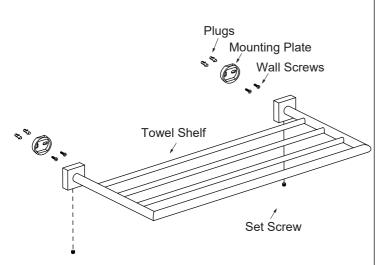
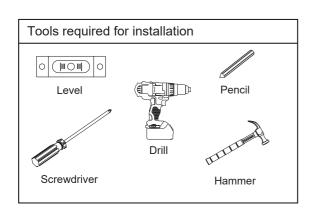
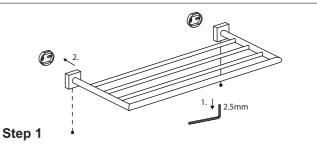
## **MADRID COLLECTION**

TOWEL SHELF 21"

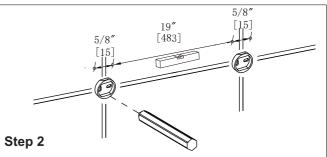
262440



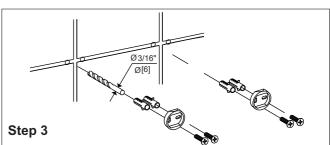




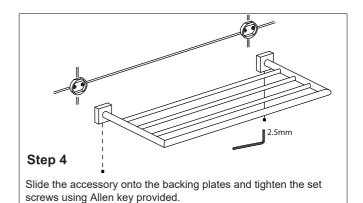
Loosen the set screw on the accessory and remove the backing plates. Position the accessory against the wall and mark outline with pencil.



Position the backing plates flat side down on the wall and mark holes with pencil.



Predrill 3/16" holes on the wall to fit wall plugs. Insert wall plugs into the wall. Position backing plates flat side down over the plugs and install screws.



KARTNERS.COM | 1.877.490.3537 | 604.628.0567