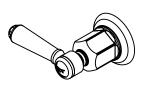


<u>Car</u>diff™

TWO HANDLE TUB OR SHOWER TRIM

Features

- Available in 28 finishes including 13 PVD finishes
- All brass construction
- Less head, arm, flange, and spout Requires rough valve: 2-VR or VL-R (sold separately)



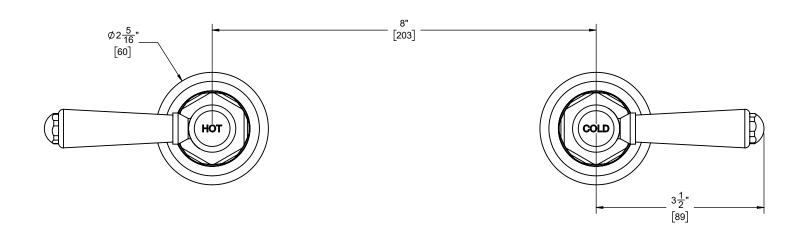


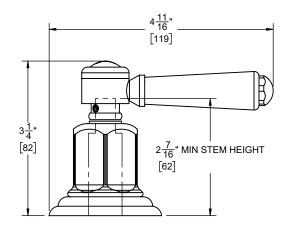
TO-3506L

Codes/Standards Applicable

Product meets or exceeds the following:
• ASME A112.18.1/CSA B125.1

- ADA compliant





THROUGH-HOLE SPECIFICATIONS

MIN RECOMMENDED Ø1" [25] Ø1-3/8" [35] Ø 1-1/2" [38]

DIMENSIONS SHOWN TO NEAREST 1/16" [DIMENSIONS SHOWN TO NEAREST 1mm]